19" universal plug-in unit • 205





19" universal plug-in unit

- EMC-compliant basic construction
- suitable for telescopic rails
- multiple dimensions
- can be customised
- sturdy construction
- variable construction due to perforated grid in side panels
- 19" installation dimensions acc. to IEC 297-1
- standard versions or customised versions available

Specifications

Application:

all-purpose, sturdy plug-in unit


Finish:

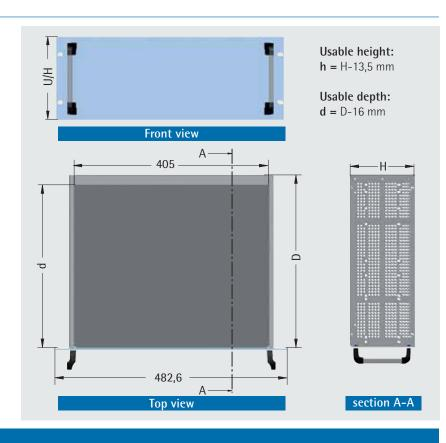
front panel: RAL 7035 light grey rear panel: chromated chassis: galvanised

Material: front panel: aluminium 4 mm chassis: sheet metal

Delivery:

not assembled





Standard version

ltem	Pc.	Description
1	1	Front panel, 4 mm
2	2	Handles
3	2	Side panels
4	1	Rear panel
5	1	Chassis
6	1	Top panel, solid
7		Assembly material

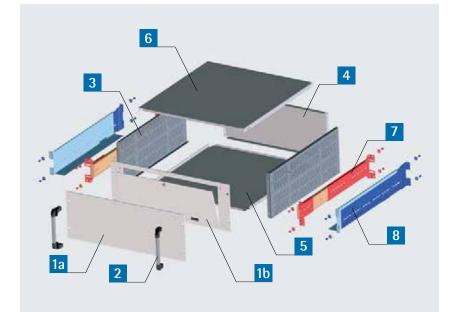
He	ight	Part no.			
U	H mm	D=260 mm	D=360 mm	D=460 mm	
2	88	20-5026-20	20-5036-20	20-5046-20	
3	132,5	20-5026-30	20-5036-30	20-5046-30	
4	177	20-5026-40	20-5036-40	20-5046-40	
5	221,5	20-5026-50	20-5036-50	20-5046-50	
6	266	20-5026-60	20-5036-60	20-5046-60	

205 • 19" universal plug-in unit



Custom configuration:


Design your own customised universal plug-in unit. Select your required plug-in components step by step.



Included in delivery

ltem	Description	page
1 a	Front panel	94
1b	Fold-up front panel	95
2	Front panel handle	95
3	Side panel	96
4	Rear panel	96
5	Chassis	96
6	Top panel	96
7	Telescopic rail set	97
8	Sliding rail set, adjustable in depth	97
	Accessories (without fig.)	
	Screw set M 5 (50-fold)	97
	Screw set "Uni 205"	97

1a Front panel



• fits all 19" cabinets and enclosures

- with standardised mounting holes
- with holes for mounting handles and plug-in unit side walls
- customised front panels with printing, stamping and embossing available on request
- Internet front panel service
- 19" installation dimensions acc. to IEC 297-1

In order to keep your efforts reduced to the minimum, apra-norm offers the front panel design center as

download at www.apra.de

Download the simple .dxf CAD-file of your desired front panel size to your computer. Then draw your required holes, threads, bolts, threads and cut-outs into the downloaded drawing and send the file in .dxf format by mail to vertrieb@apranorm.apra.de Alternatively you can still email us your existing specifications for your front panels as CAD-files in DXF, DWG, MI, IGS, STP or SAT format.

2 Suplementing **print files for silkscreen printing as vector graphic files in DXF, DWG, PDF, AI, FH or CDR** can be attached. Please tell us exactly your specifications of the colours for printing and coating.

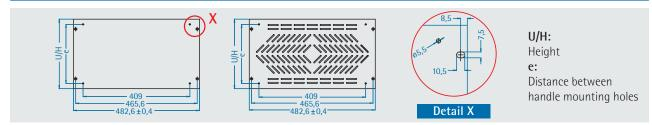
3 You will receive shortly our offer including lead times for your required quanities. **It couldn't be easier or faster!**



19" universal plug-in unit • 205



Specifications



Order information

Material AIMg1 - EQ; 2,5 mm					AlMg1 – E	AIMg1 - EQ; 4 mm		
	Edges			cut e	edges		cut edges	milled edges
	Finish		painted	painted	untreated	untreated	painted	untreated
(front p	oanel/rea	ar panel)	RAL 7035	RAL 7035	(can be ano-	(can be ano-	RAL 7035	(can be anodised),
-		-	light grey	light grey	dised), with	dised), with	light grey	with protective
			chromated	chromated	protective film	protective film	chromated	film
Hei	ight	e						
U	Hmm		ventilated	solid	ventilated	solid	solid	solid
2	88	72	20-5002-52	20-5002-42	20-5002-12	20-5002-02	20-5000-42	20-5000-02
3	132,5	92,5	20-5002-53	20-5002-43	20-5002-13	20-5002-03	20-5000-43	20-5000-03
4	177	137	20-5002-54	20-5002-44	20-5002-14	20-5002-04	20-5000-44	20-5000-04
5	221,5	181,5	20-5002-55	20-5002-45	20-5002-15	20-5002-05	20-5000-45	20-5000-05
6	266	226	20-5002-56	20-5002-46	20-5002-16	20-5002-06	20-5000-46	20-5000-06

1b Fold-up front panel



 with quick-release lock with handle mounting holes Material: aluminium 		Finish: RAL 7035 light grey chromated rear side		
He	eight	Distance between	Part no.	
U	H mm	holes e mm		
3	132,5	92,5	20-5002-73	
4	177	137	20-5002-74	
5	221.5	181,5	20-5002-75	

226

266

2 Front panel handle



6

20-5002-76

205 • 19" universal plug-in unit



3 Side panel



 with mounting grid for various assembly possibilities, for example chassis panel
 Material: sheet metal, galvanised

Height		Part no. (1 piece)			
U	D = 260 mm	D = 360 mm	D = 460 mm	D = 560 mm	
2	20-5026-22	20-5036-22	20-5046-22	20-5056-22	
3	20-5026-32	20-5036-32	20-5046-32	20-5056-32	
4	20-5026-42	20-5036-42	20-5046-42	20-5056-42	
5	20-5026-52	20-5036-52	20-5046-52	20-5056-52	
6	20-5026-62	20-5036-62	20-5046-62	20-5056-62	

4 Rear panel



- can be mounted at different depths in the plug-in unit, if no chassis panel 5 is used
- can be customised to your needs
- can also be installed horizontally as a shelf
- available: solid or with cable clamping

Material: sheet metal, galvanised

Order information

Size	Part no.		
U	solid	with cable clamping	
		Clamping	
2	20-5056-02	-	
3	20-5056-03	-	
4	20-5056-04	20-5056-14	
5	20-5056-05	-	
6	20-5056-06	20-5056-16	

5 Chassis panel

- can be installed at different heights
- can be customised to your needs
- assembly material included

Material: sheet metal, galvanised


Order information

Depth	Part no.			
D mm	ventilated	solid		
260	20-5026-35	20-5026-33		
360	20-5036-35	20-5036-33		
460	20-5046-35	20-5046-33		
560	20-5056-35	20-5056-33		

6 Top panel/bottom panel

- ventilated/solid
- can be used as a top or bottom panel

Material: sheet metal, galvanised



Order information

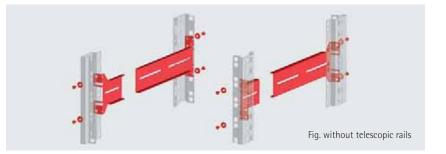
Depth	Part no.		
D mm	ventilated	solid	
260	20-5026-36	20-5026-34	
360	20-5036-36	20-5036-34	
460	20-5046-36	20-5046-34	
560	20-5056-36	20-5056-34	





Accessories

7 Telescopic rail set

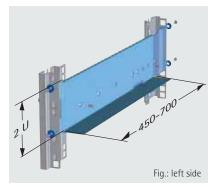


- with apra fix assembly system
- high-quality telescopinc rails
- ideal for installation in 600 to 800 mm deep cabinets with rear 19" mount
- includes 2 telescopic rails and assembly material

Order information

Description	Features	D = 260 mm	D = 360 mm	D = 460 mm	D = 560 mm
Set with telescopic rails type 0204	Partial extender can be locked when pulled out, detachable cost-effective Load capacity: 51-59 kg	68-0077-00	68-0077-00	68-0078-00	68-0079-00
Set with telescopic rails type 3307	100% extension can be locked when pulled out, detachable Load capacity: 64-66 kg	68-0075-00	68-0075-00	68-0075-00	68-0076-00

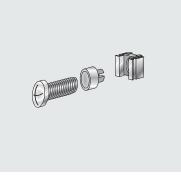
8 Sliding rail set, adjustable depth



- with patented 19" assembly system
- ideal for installation in 600 mm to 800 mm deep cabinets
- assembly material included
- extractable from 450 mm to 700 mm

Load capacity: 60 kg

M5 screw set



• required for installing 19" components in cabinets or enclosures

Included in delivery:

- 50 screws, M5 x 12
- 50 captive nuts, M4-8
- 50 decorative washers, M5 with collar

"Uni 205" screw set

• includes all screws necessary for assembling an entire universal plug-in unit

Included in delivery

Pc.	Description	
4	screws M 5 x 12	
14	screws M 4 x 8	
10	captive nuts M 4	
Part no. (Set)		
	630-405	

Brush seal

• suitable for rear panel with cable clamping 4

